The Political Landscape Approaching the 2018 Election

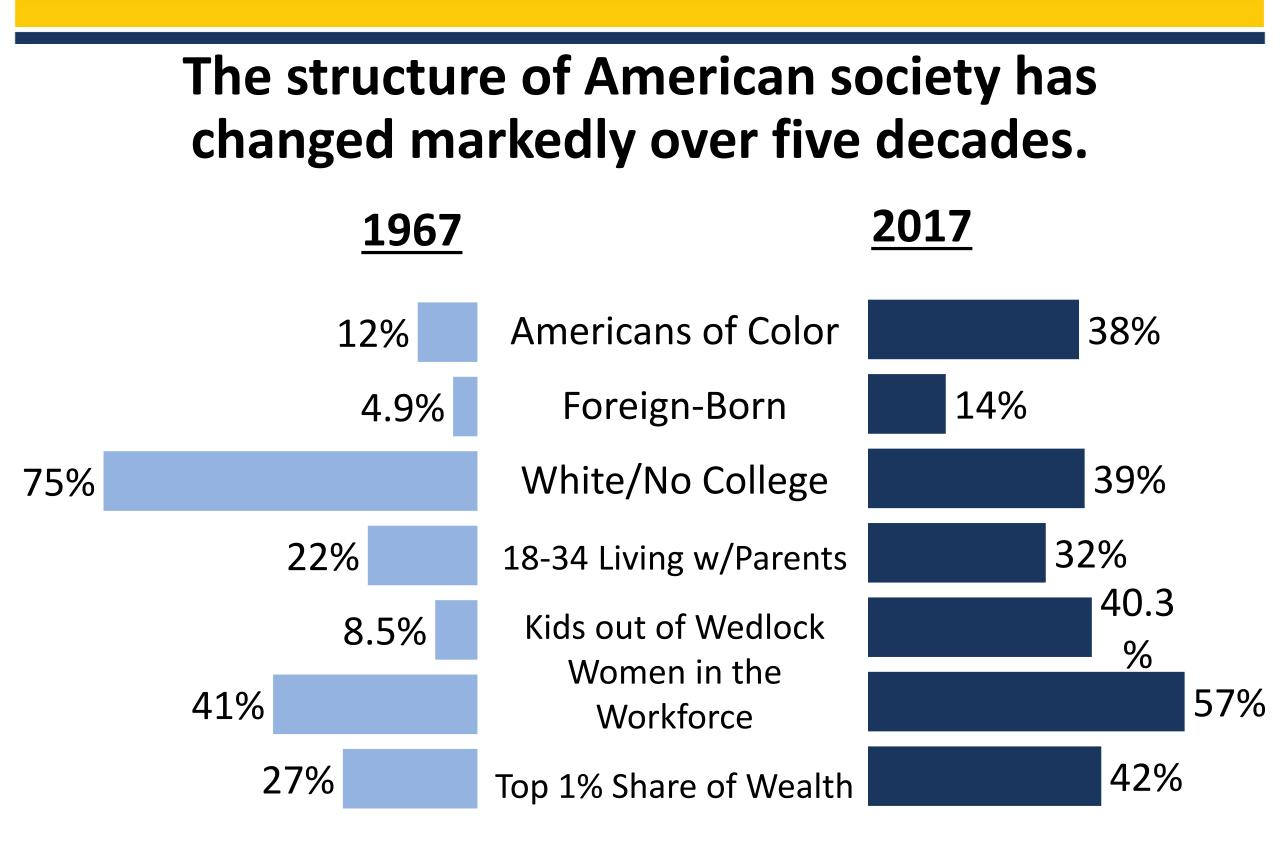


October 17, 2018

Dave Metz, Partner



February 6, 2018



Source: Census, Pew, CDC ChildTrends, US Dept. of Labor, T. Pikety

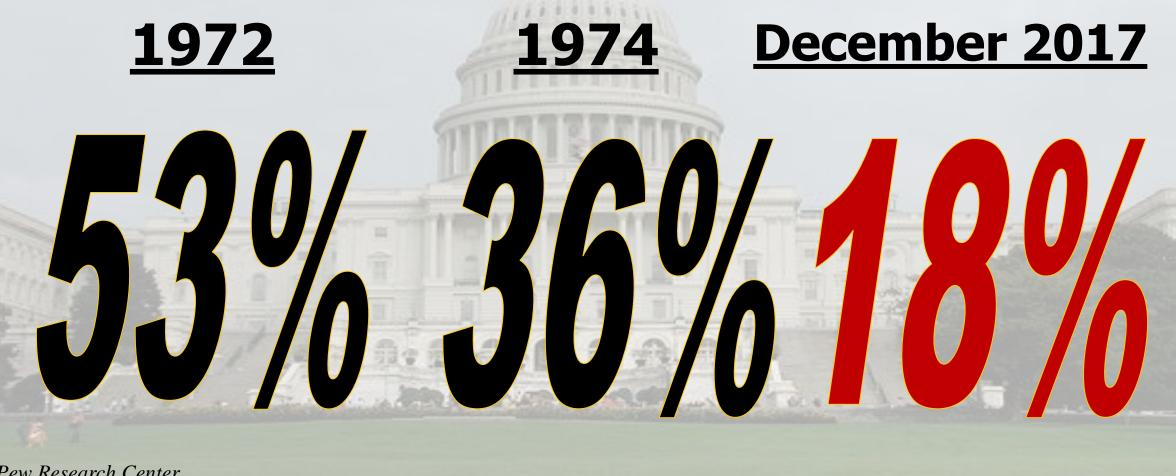
80% of Americans see the country as "mainly divided"...



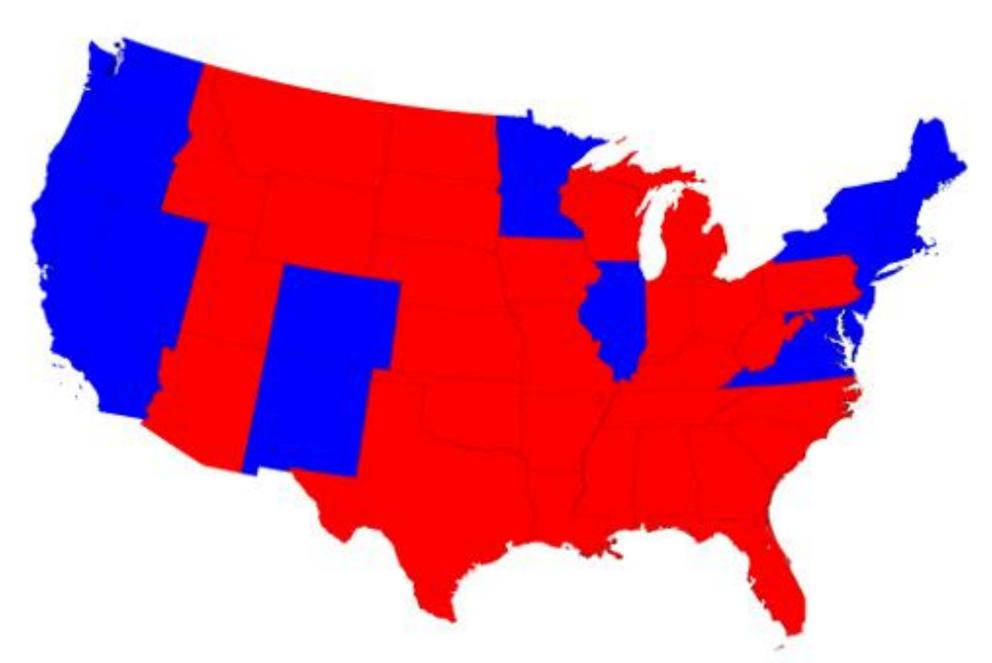
...while just 20% see it "mainly united."

Four decades after Watergate, trust in government is near a record low.

Proportion Believing Federal Government Can be Trusted to Do What is Right "All or Most of the Time"



But how divided are we, really?



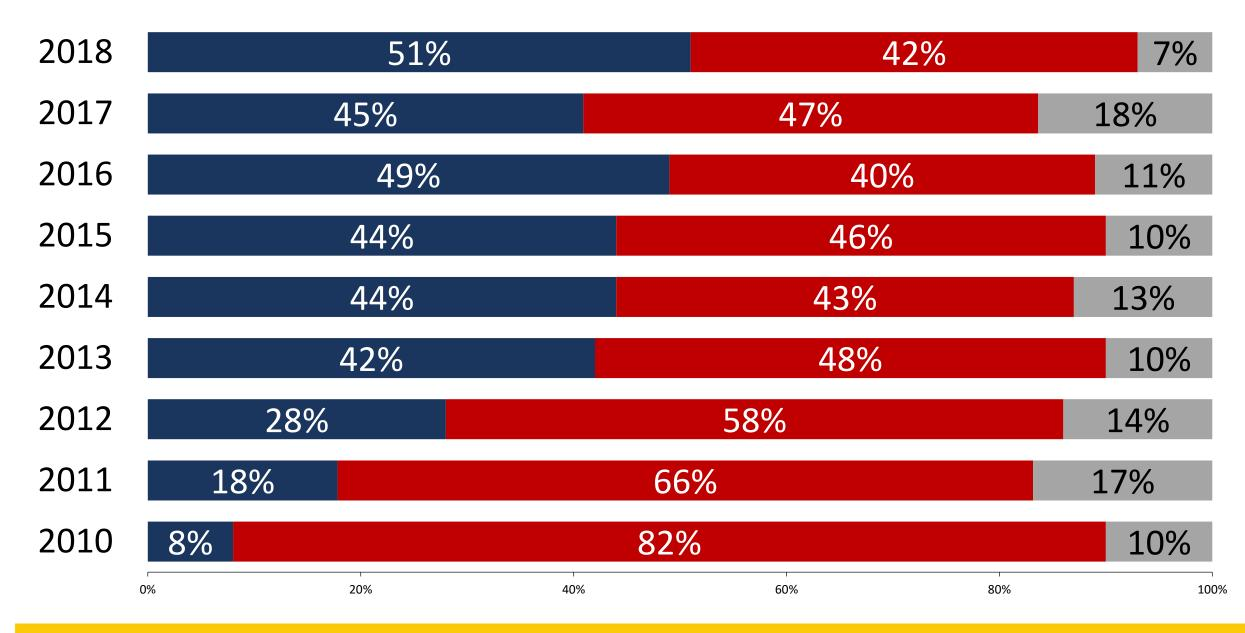
2016 Vote for President

Mark Newman, Department of Physics and Center for the Study of Complex Systems, University of Michigan Updated: December 2, 2016

In California, voters are becoming modestly more optimistic.

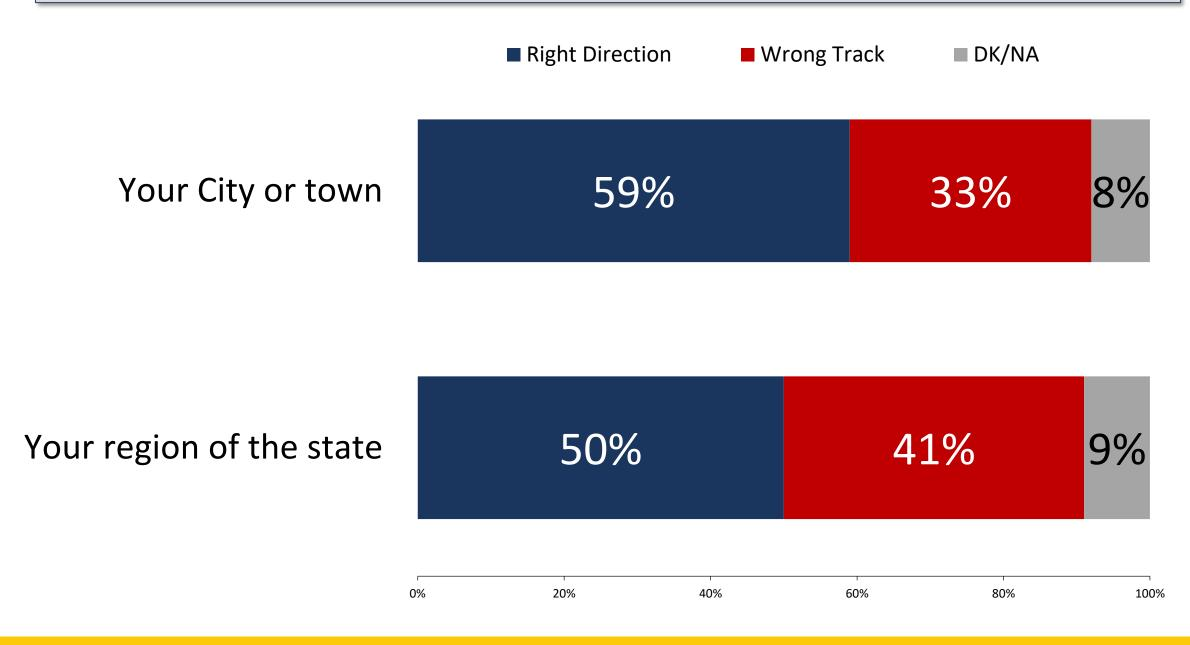
Would you say that things in the State of California are generally headed in the right direction, or are they off on the wrong track?

■ Right Direction ■ Wrong Track ■ Mixed/DK/NA



Voters have an even more positive feeling about how things are going at the local level.

Generally speaking, would you say that things in _____ are headed in the right direction or do you feel that things are pretty seriously off on the wrong track?



Housing, homelessness, and the cost of healthcare are voters' top concerns.

Please tell me whether you think each is an extremely serious problem, a very serious problem, somewhat serious problem, or not too serious a problem in your area.

	Ext. Ser. Ve	ry Ser. 🛛 Smwt. Ser.	■ Not Too Se	er./DK/NA	Ext./Very Ser. Prob.
The cost of housing	33%	38%		20% 9%	71%
Homelessness	29%	43%		19% 9%	71%
The cost of healthcare	30%	39%	2	1% 10%	69%
The cost of living	30%	38%	2	2% 9%	68%
Drug and substance abuse	24%	41%	229	% 13%	65%
Traffic congestion	26%	36%	19%	19%	62%
The amount you pay in taxes	25%	27%	25%	23%	51%
The quality of public education	22%	29%	25%	23%	51%

Just 11% of Californians are "very confident" that their children or grandchildren will be able to afford to live in the same community they themselves do now.



In a strong contrast to a few years ago, unemployment ranks dead last.

	Ext. Se	Ext./Very Ser. Prob.				
Crime	15%	26%	36%		23%	41%
Low wages	12%	25%	35%		28%	37%
^The number of undocumented immigrants in California	16%	20%	27%	3	88%	35%
Over-population	14%	21%	26%	4	0%	35%
Tension between different ethnic and racial groups	11%	24%	32%		33%	35%
A lack of jobs	8%	26%	33%		33%	34%
Unemployment	9%	21%	36%		34%	30%

Impressions of the Governor and Legislature remain net positive.

Go	vernor
Jerry	Brown



April 2017 January/February 2015 February 2014 December 2012 April 2012 January 2012 November 2011

■ Very Fav.

The California State Legislature




April 2017 January/February 2015 February 2014 December 2012 April 2012 January 2012 November 2011 June 2010

🗖 Smwt. Fav. 🛛	Smwt. l	Jnfav. 🗖	. 📕 Very Unfav.			HO ■ HC)/DK
34%	34%			23% 10%			7%
34%		3	0%		12%	18%	4%
28%		31%		1	.5%	19%	5%
25%		31%		12%	, D	22%	9%
18%	302	%	17	7%		22%	12%
19%	3	3%		17%		20%	11%
24%		32%		14%	6	22%	8%

1	19% 25%		%	1	.1% 22%		6			16%				
8%	40%				19%			19	9%		89	%		
	35%			19%		26%			10%					
	23	%	24%		30%		30%			11%	ó			
3%	20%		24%			27%				2	22%			
	21%		24%			28	8%			2	.1%			
5%	19%	23%		23%		3%		23% 34%		,)			17%	
3%	20%	24%		24% 38%		3		38%				12%	,)	
0%	20%		40%		60%		80%				100%			

Of course, voters have very little idea of who actually represents them.

"Can you tell me the name of the person who represents your area in the California State Senate?"



There is a powerful incentive for Democrats in California to position themselves as standing up to Trump.

	Trump	Clinton	Difference
California	32% (4,483,810)	62% (8,753,788)	Clinton +30%
Rest of the U.S.	50.7% (58,369,538)	49.3% (56,761,628)	Trump +1.4%
Alameda County	15%	79%	Clinton +64%
Los Angeles County	23%	72%	Clinton +49%

The "enthusiasm gap" is minimal.

Group	% 91-100
Republicans	67%
Democrats	63%
Independents	68%
Whites	69%
Latinos	53%
All Voters of Color	60%
Non-College	61%
College-Educated	72%
Under age 50	62%
Age 50-64	67%
Age 65+	71%
Men	64%
Women	68%

"In November, there will be a state of California election for Governor, U.S. Senator, Congress, state legislature and ballot measures. How interested are you in the November election: please use a scale from zero to one hundred, where zero means you are not at all interested and 100 means you are extremely interested?"



The California Ballot

PROP 1	AUTHORIZES BONDS TO FUND SPECIFIED HOUSING Assistance programs. Legislative statute.	PROP 2	AUTHORIZES BONDS TO FUND EXISTING HOUSING PROGRAM FOR Individuals with mental illness. Legislative statute.
PROP 3	AUTHORIZES BONDS TO FUND PROJECTS FOR WATER Supply and quality, watershed, fish, wildlife, water conveyance, and groundwater sustainability and storage. Initiative statute.	PROP 4	AUTHORIZES BONDS FUNDING CONSTRUCTION AT HOSPITALS Providing Children's Health Care. Initiative statute.
PROP 5	CHANGES REQUIREMENTS FOR CERTAIN PROPERTY OWNERS TO TRANSFER THEIR PROPERTY TAX BASE TO REPLACEMENT PROPERTY. INITIATIVE CONSTITUTIONAL AMENDMENT AND STATUTE.	PROP 6	ELIMINATES CERTAIN ROAD REPAIR AND TRANSPORTATION FUNDING. REQUIRES CERTAIN FUEL TAXES AND VEHICLE FEES BE APPROVED BY THE ELECTORATE. INITIATIVE CONSTITUTIONAL AMENDMENT.
PROP 7	CONFORMS CALIFORNIA DAYLIGHT SAVING TIME TO Federal Law. Allows legislature to change daylight saving time period. Legislative statute.	PROP 8	REGULATES AMOUNTS OUTPATIENT KIDNEY DIALYSIS CLINICS CHARGE FOR DIALYSIS TREATMENT. INITIATIVE STATUTE.

CONTROL ON RESIDENTIAL PROPERTY. INITIATIVE STATUTE.

PROP REQUIRES PRIVATE-SECTOR EMERGENCY AMBULANCE EMPLOYEES TO REMAIN ON-CALL DURING WORK BREAKS. ELIMINATES CERTAIN EMPLOYER LIABILITY. INITIATIVE STATUTE.

τU

12 ESTABLISHES NEW STANDARDS FOR CONFINEMENT OF SPECIFIED FARM ANIMALS; BANS SALE OF NONCOMPLYING PRODUCTS. INITIATIVE STATUTE.

75% of <u>voters</u> statewide think early childhood education prepares children for school.

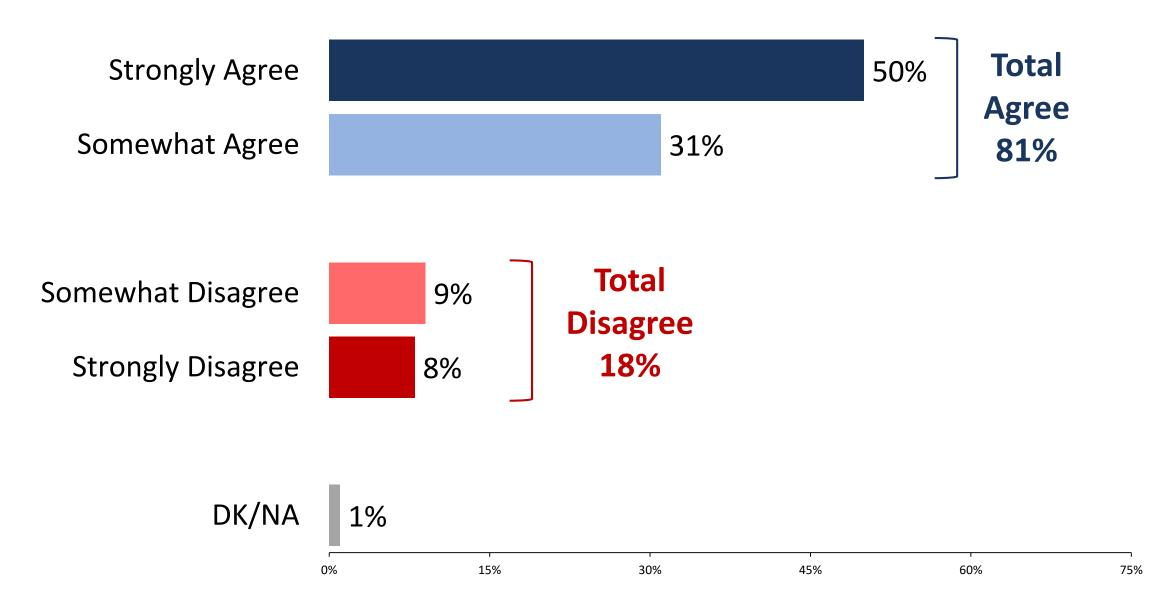
72% of <u>voters</u> statewide think there is a need for funding for early childhood education.

63% of <u>parents</u> of children under 5 say the state should be doing more to provide opportunities for children to attend preschool.

CALIFORNIA

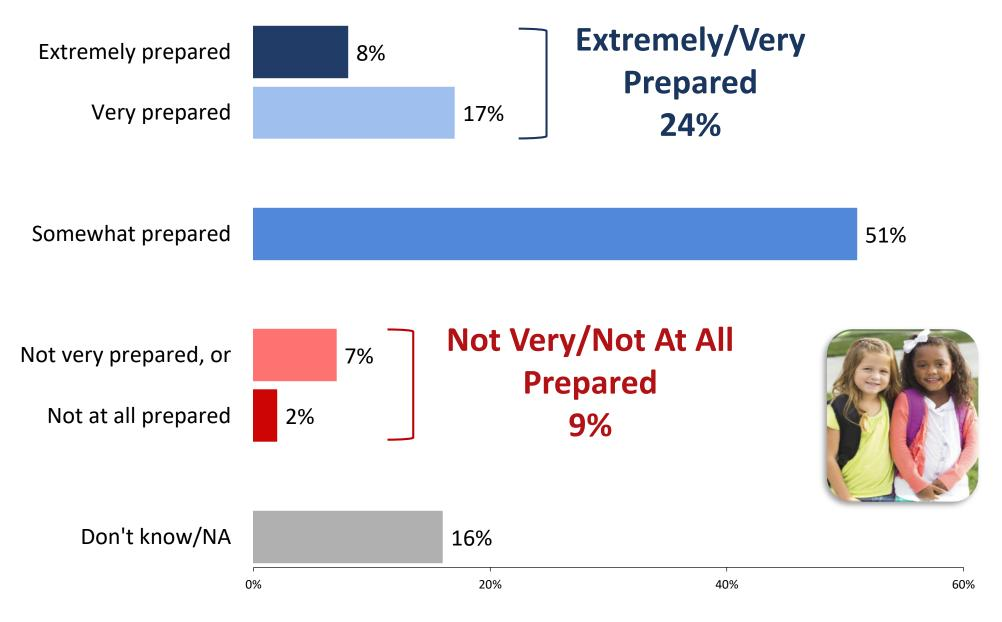
Locally, voters feel a strong sense of collective responsibility for helping kids.

"<u>All Solano County residents have a shared responsibility in helping</u> local children grow up healthy and ready to learn."



Only one-quarter believe children are well-prepared for kindergarten.

How prepared do you think San Mateo County's children are for learning when they enter kindergarten: are they...



Youth services rank in a top tier of funding needs.

I am going to read a list of public services in San Joaquin County. Please tell me if you think there is a great need for additional funding, some need, a little need or no real need for additional funding for that service.

Great Need Some Need		A Little Need	No Real I	Need	DK/NA		Gre	at/Some Néed
*Road maintenance and repair		57	7%		31%	5%	6%	88%
*Public safety		55	%		27%	10% 5	5%	81%
Programs that provide health, education, and safety for youth		49%			29%	9% 10%		77%
Pre-school and early childhood education		46%		25	% 8	% 12%	7%	72%
Public libraries		34%		38%	1	13%	5%	72%
*The Sheriff, probation system and the courts		32%	3	5%	12%	11% 1	0%	67%
Parks and open space		28%	35%	6	15%	19%		63%
*Public transportation		28%	28%		20%	16%	8%	56%
Salary and benefit increases for public employees		26%	26%	159	%	28%	6%	52%
	0%	20%	40%	60	%	80%	100%	

June 2018 Voter Support for Local Funding for Kids

















Questions?



For more information, contact:





Dave Metz

Dave@FM3research.com

1999 Harrison St., Suite 2020 Oakland, CA 94612 Phone (510) 451-9521 Fax (510) 451-0384